# Alarm/Release Terminal Type Microswitch

P/N: 87-120047-001



Effective: August 2013 **B-87-029** 

## **FEATURES**

- For Use In:
  - Range Guard<sup>®</sup> Commercial Cooking Fire Suppression Systems
  - Industry Guard™ Industrial Fire Suppression Systems
- Used for Alarm Circuit and Release Circuit
- · Screw-type Terminals for Secure Wire Mounting

- For Use with Universal Control Head (UCH)
- Meets Alarm Requirements for CSA (Canada)
- Stackable with Quick Connect Universal Control Head Microswitch
- Ships with Non-Conductive Barrier

## **DESCRIPTION**

The Alarm/Release Terminal Type Microswitch is a single pole, double-throw switch used for supervision of the Universal Control Head for alarm activation and release actuation (Figure 1, Table 1). The microswitch kit (P/N 87-120047-001) includes the switch, non-conductive shield and mounting hardware.

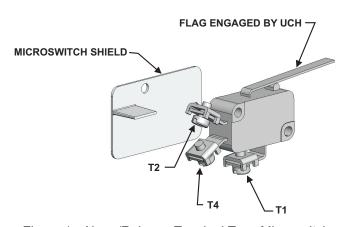


Figure 1. Alarm/Release Terminal Type Microswitch

**Table 1: Electrical Ratings** 

| 250 Vac | 15 Amps |
|---------|---------|
| 250 Vac | 1/2 HP  |
| 125 Vac | 1/2 HP  |

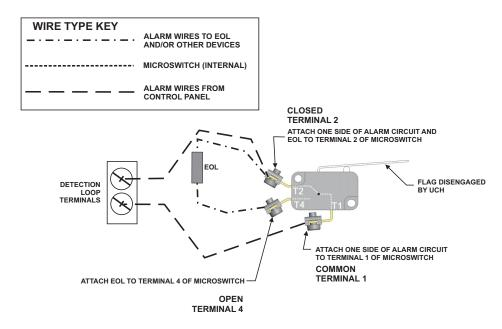
The Alarm/Release microswitch provides approved supervision for the alarm zone circuit of the Kidde  $AEGIS^{TM}$  and  $ARIES^{TM}$  panels, and for other UL Listed control panels (Figure 2). The switch can also be wired in series with the Universal Control Head Solenoid Electric Actuator (P/N 83-100034-001) to open the releasing loop upon system actuation (Figure 3).

Alarm/Release Terminal Type Microswitches are not used for electrical shutdown (i.e., appliance, gas, makeup air). Quick Connect Microswitch Kits (P/Ns 87-120039-001 and 87-120039-501) are available for shutdowns.

The Universal Control Head has two separate microswitch mounting locations to support up to four (4) microswitches (any combination of Quick Connect and/or Alarm/Release type). Each of the two mounting locations has a corresponding EMT port for wire leads, allowing the use of two electrical junction boxes for separation of signal lines and AC lines.

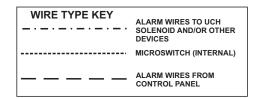
#### ORDERING INFORMATION

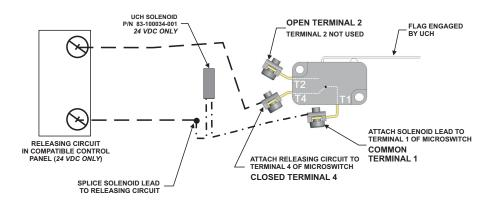
| Description                                     | Part Number   |
|---|---------------|
| Alarm/Release Terminal Type<br>Microswitch      | 87-120047-001 |
| Universal Control Head                          | 60-120099-002 |
| Universal Solenoid Electric Actuator Kit        | 83-100034-001 |
| EMT Connector Kit (set of 3)                    | 87-120058-001 |
| Quick Connect Microswitch Kit,<br>Solid Leads   | 87-120039-001 |
| Quick Connect Microswitch Kit,<br>Striped Leads | 87-120039-501 |



### SWITCH POSITION WHEN UCH FLAG/CAM IS IN RELEASED POSITION

Figure 2. Alarm Wiring with Terminal Type Microswitch





# SWITCH POSITION WHEN UCH FLAG/CAM IS IN SET POSITION

Figure 3. Release Wiring with Terminal Type Microswitch

Badger and Kidde registered trademarks of Kidde-Fenwal, Inc. Range Guard is a registered trademark of Badger Fire Protection. AEGIS and ARIES are trademarks of Kidde-Fenwal, Inc. Industry Guard is a trademark of Badger Fire Protection.



This literature is provided for informational purposes only. BADGER FIRE PROTECTION assumes no responsibility for the product's suitability for a particular application. The product must be properly applied to work correctly.

Badger Fire Protection 944 Glenwood Station Lane Suite 303 Charlottesville, VA 22901

Ph: (434) 964-3200
Toll Free: (800) 446-3857
www.badgerfire.com

Kidde Canada, Inc. 340 Four Valley Drive Vaughan, Ontario L4K 5Z1 Ph: (905) 695-6060 Toll Free: (800) 565-1970 www.kiddecanada.com